





INTRODUCING THE MONACO RANGE

This freestyle canopy unit can be either leg supported or be partially attached to a wall.

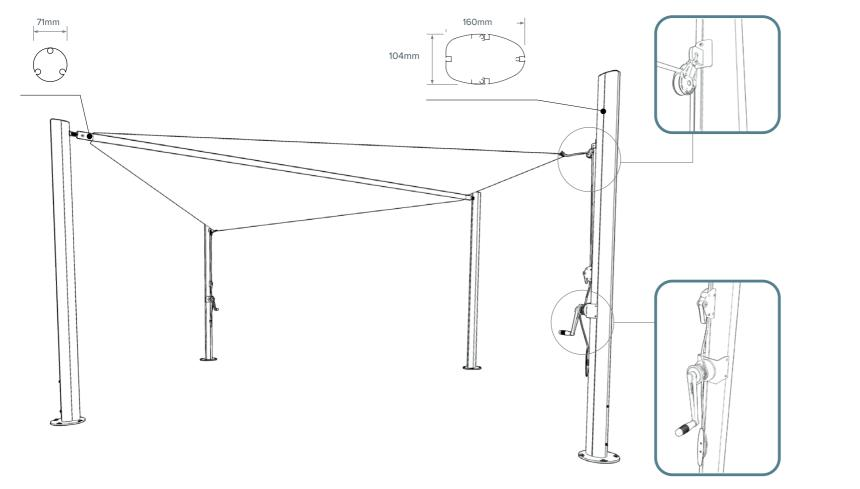
These can be supplied in a wic in area.

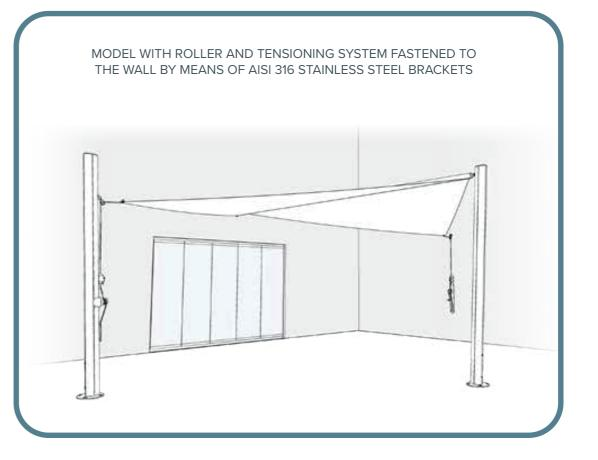
Bespoke units can be manufactured at special dimensions so as to enable a precise fit to any space. Size is no problem – we can build what you need.

A full technical brochure is available.

These can be supplied in a wide variety of finishes and sizes from 3 metres x 3 metres to 6 metres x 10 metres

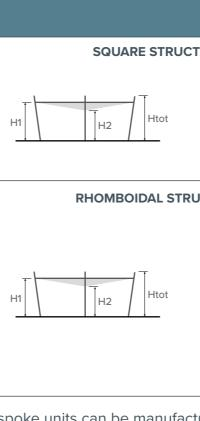
EGS THE MONACO






EGSTHE MONACO - DIMENSIONS






Bespoke units can be manufactured at special dimensions so as to enable a precise fit to any space. **Size is no problem – we can build what you need.**

MAX DIMENSIONS							
TURE	А	В	H1	H2	Htot	AREA	
A	400	400	286	250	300	16	
	450	450	286	250	300	20.3	
	500	500	286	250	300	25	
UCTURE	400	600	286	250	300	12	
B A	400	800	286	250	300	16	
	500	800	286	250	300	20	
	500	1000	286	250	300	25	
	600	800	286	250	300	24	
	600	1000	286	250	300	30	







- Smooth or textured finish - RAL colours available upon request

- Tensioning system attached to the wall

JRS	2	ROOF'S MATERIALS AND COLOURS					
Dove Grey		White	Beige	• Dacron			
Special Grey		- More colours availa	able upon request				

EGS THE MONACO ADDITIONAL ROOF COLOURS

DACRON 391 CB


STANDARD COLOURS

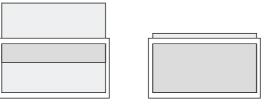


00001DAC 00002DAC



EGS THE MONACO - OPTIONALS GLASS WALL - SLIDING GLASS WINDBREAK





STRUCTURE'S COLOURS



RAL 9011 Mat







▼ 07917 373931 ■ david@gardenspaceItd.co.uk